

# Polycrystalline Half Cell PV Module

Power Output	Power Tolerance	Maximum Efficiency
330-355W	0∼+5W	17.6%



Superior silicon cells, High efficiency solar panel, Most cost-effective and ideal option for power station.



Pass the test for weather resistance in harsh environments (salt mist, ammonia corrosion and sand)



Excellent encapsulating materials and strict production process to ensure highly resistance against PID (Potential Induced Degradation) of PV module.



Lower oxygen and carbon content result in lower LID.



Series and parallel design, reduce the series resistance RS of module, reduce the loss of internal electrical performance, and improve the power generation capacity of whole system.

Cutting solar cell technology, which significantly reduces string current and module damage, it is good choice for projects in high temperate areas.

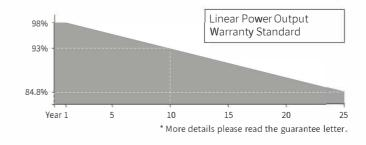
### Offers Long-term Quality Assurance

- 12 years Product Warranty
- 25 years Linear Power Output Warranty
- The attenuation of the power output in the first year ≤2%, the annual average attenuation after the first year ≤0.55%

## Product Certification & Management Certification

- IEC61215/IEC61730/IEC61701/IEC62716
- ISO 9001: Quality Management System
- ISO 14001:Environment Management System
- ISO 45001:Occupation Health Safety Management System









# JY72P-H

#### Electrical performance parameters (STC)

Power Output	Pmax(W)	330	335	340	345	350	355
Rated Power Maximum Voltage	Vmp(V)	37.7	38.0	38.3	38.6	38.9	39.1
Rated Power Maximum Current	Imp(A)	8.76	8.82	8.89	8.95	9.01	9.07
Open Circuit Voltage	Voc(V)	45.9	46.2	46.4	46.6	46.8	47.0
Short Circuit Current	lsc(A)	9.27	9.34	9.40	9.46	9.52	9.58
Module Efficiency	(%)	16.4	16.6	16.9	17.1	17.4	17.6
Power Tolerance	(W)		0	~+5W			

\* STC : 1000W/m2 irradiance, 25° C module temperature, AM1.5 spectrum.

#### Electrical performance parameters (NMOT)

Power output	Pmax (W)	245.00	248.86	252.75	256.68	260.99	265.3
Rated Power Maximum Voltage	Vmp (V)	34.90	35.10	35.30	35.60	35.90	36.20
Rated Power Maximum Current		7.02	7.09	7.16	7.21	7.27	7.33
Open Circuit Voltage	Voc (V)	42.90	43.10	43.30	44.00	44.20	44.4
Short Circuit Current	Isc (A)	7.53	7.60	7.66	7.76	7.81	7.86

\* NMOT:800W/m2 irradiance, 20°C module temperature, 1m/s wind speed.

#### **Structure Features**

Solar Cell	POLY
Solar Cell Array	144pcs(6x24)
Module Dimension	2008×1002×35mm
Weight	22.2 kg
Glass	3.2 mm (0.13 inches) highly transparent anti-reflection coating tempered glass
Back sheet	White
Frame	Anodized Aluminum Alloy
Junction Box	IP68 rated
Cable	4mm <sup>2</sup> 、L=300 mm、PV cable
Diode Quantity	3
Wind Pressure/Snow Pressure	2400pa / 5400pa
Connector	MC4 Compatible
* More details please read the installation manual	

\* More details please read the installation manual.

#### **Temperature Characteristics**

Solar Cells Rated Working Temperature	44±2°C
Temperature Coefficient (lsc)	+0.057%/°C
Temperature Coefficient (Voc)	-0.317%/°C
Temperature Coefficient (Pmax)	-0.395%/°C

#### PACKAGING

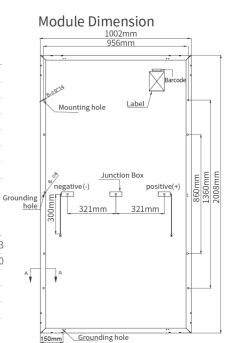
Number of modules per pallet 31 pc		
17.5*2.8m	Flatbed loading	992 pcs
13.0*2.35m	Flatbed loading	744 pcs
20GP Standard container		310 pcs
40HQ	Standard container	682 pcs

#### **Maximum Ratings**

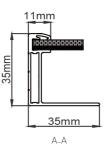
Working Temperature	-40~+85°C
Maximum System Voltage	1000V DC 1500V DC
Maximum Fuse Rated Current	15A

#### Optional

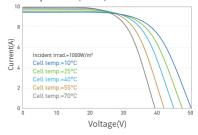
Connector	Original MC4
Cable length	🗌 1000mm 🗌 900mm
Frame	Black
Solar Module Dimensio	n 🗌 2008x1002x40mm
Back sheet color	Black Transparency



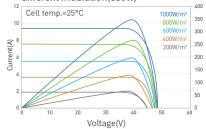
Back view



I-V curves of module under different temperature(350w)



I-V curves/P-V curves of module under different irradiation(350w)



Power measurement error +/-3%